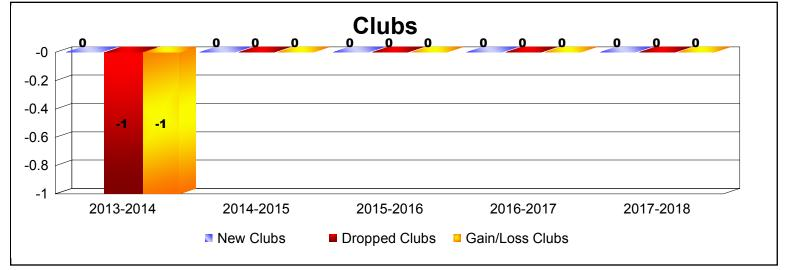
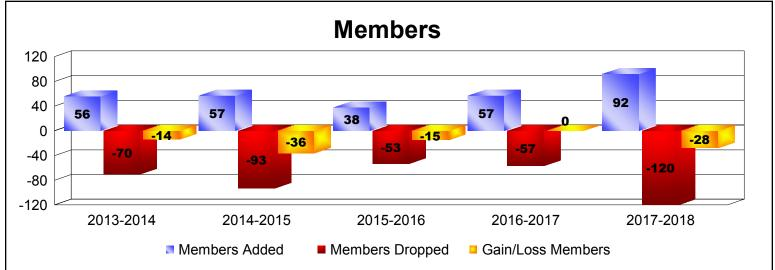
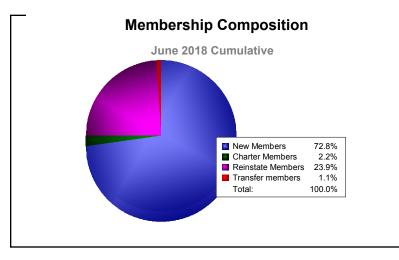
District 109 B

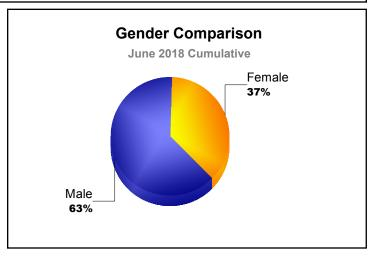
As of June 2018 Cumulative

Year	New Clubs	Dropped Clubs	Gain/ Loss Clubs	New Members	Charter Members	Reinstate Members	Transfer Members	Total Member Added	Total Members Dropped	Gain/ Loss Members
2013-2014	0	-1	-1	53	1	0	2	56	-70	-14
2014-2015	0	0	0	49	4	2	2	57	-93	-36
2015-2016	0	0	0	34	0	2	2	38	-53	-15
2016-2017	0	0	0	55	0	1	1	57	-57	0
2017-2018	0	0	0	67	2	22	1	92	-120	-28
Average	0	0	0	52	1	5	2	60	-79	-19









MBR0065 Page 1 of 1 8/27/2018 9:28:05AM